

Model XLdp Ultra-Low Differential Pressure Transmitter







APPLICATIONS

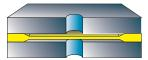
HVAC, fume hood control, lab/clean/hospital room pressurization, medical lung function or breathing equipment, fan tracking, filter monitoring, or very low velocity measurements

FEATURES:

- Certified 0.25% and 0.5% accuracy
- 0.1"-50" H₂O pressure ranges
- CE approved
- High overpressure protection
- NEMA 2 stainless steel construction
- Three output signals available
- Easy installation
- On-board voltage regulation allows use of lower cost, non-precise, unregulated power supply
- 9 point NIST Traceable Calibration Certificate

Featuring a highly reliable variable capacitance sensor using the patented Ashcroft® SiGlas™ sensor. This ultra-thin single crystal diaphragm provides inherent sensor repeatability and stability.

SENSOR CROSS SECTION



The silicon diaphragm sensor has no glues or other organics to contribute to drift or mechanical degradation over time.

The patented Si-Glas™ technology combines the high sensitivity of a variable capacitance transducer with the repeatability of a micro-machined, ultra-thin silicon diaphragm. The XLdp enables precise measurement and control of very low pressure.

The Si-Glas sensor is composed of only sputtered metals and glass molecularly bonded to silicon. There are no epoxies or other organics in the sensor to contribute to drift or mechanical degradation over time. The glass-clad silicon diaphragm withstands extreme overpressure as well as severe shock and vibration.

PERFORMANCE SPECIFICATIONS

Ref. Temperature: 70°F ±2°F (21°C ±1°C)

Accuracy Class (of Span)

Two Options: ±0.25%, ±0.50%

Includes non-linearity (Terminal Point Method), hysteresis, non-repeatability, zero offset and span setting errors. **Stability – Max. Change (Span/year):** ±0.25 %

Standard Ranges (Inches W.C.)

Unidirectional Ranges:

Differential or Gauge

	ai ui Gauge		
0/0.10	0/1.00	0/ 3.00	0/25.00
0/0.25	0/1.50	0/ 5.00	0/50.00
0/0.50	0/2.00	0/10.00	
0/0.75	0/2.50	0/15.00	

Bidirectional Ranges:

hnuound

oompou	<u>IIU</u>	
±0.05	±1.00	± 5.00
±0.10	±2.00	±10.00
±0.25	±2.50	±25.00
±0.50	±3.00	±50.00

Custom Ranges: Special range calibrations

(XCL) - consult factory

Standard Response Time: 250msec (Consult factory for damping options)

ENVIRONMENTAL SPECIFICATIONS

Temperature Limits:

Storage: -40 to 180°F Operating: -20 to 160°F (10-95% R.H. non-condensing) Compensated Range: +35 to 135°F

Thermal Coefficients:

ZERO ±0.015% Span/°F SPAN ±0.015% Span/°F

Vibration Sweep: Less than 0.05% Span temporary offset with 5 g/s 0.60 Hz

effect with 5 g's 0-60 Hz **CE Marked*:** Per DoC

EMC Directive 2004/108/EC

IEC/EN 61326-1:Edition 1.0 Industrial

IEC/EN 61326-2-3:Edition 1.0 Annex BB Industrial

FUNCTIONAL SPECIFICATIONS

Overpressure Limits:

Proof 15 psid
Burst 25 psid
Max. static line pressure 25 psi

Mounting Position Effect:

 $\begin{array}{lll} 0.5\text{``W.C.} \text{ and higher} & \pm 0.10\% \text{ Span/g} \\ 0.25\text{``W.C.} & \pm 0.25\% \text{ Span/g} \\ 0.1\text{``W.C.} & \pm 0.50\% \text{ Span/g} \\ \textbf{Note: } \text{Calibrated horizontally standard unless} \end{array}$

otherwise specified. Mounting Position Effect easily corrected with zero potentiometer.

ELECTRICAL SPECIFICATIONS

 Output Signal:
 Power:

 4-20mA (2 wire)*
 12-36 Vdc

 1-5 Vdc (3 wire)
 12-36 Vdc

 1-6 Vdc (3 wire)
 12-36 Vdc

 **Optional Of Legisland
 12-36 Vdc

*Optional CE version
Output Signal is Independent of Power Supply

Changes: 12-36 Vdc range without effect on output signal

Reverse Wiring Protected Zero and Span Potentiometers: Externally accessible, noninteractive, ±10% F.S. adjustment

Supply Current: <6mA for voltage output
Warm-up Time: 5 seconds max. to meet stated

specifications
*Applies to 4-20mA output units with XCE option



Model XLdp Ultra-Low Pressure Differential Transmitter

PHYSICAL SPECIFICATIONS

Pressure Connections:

¼" barbed stainless steel %" barbed stainless steel (optional) 1/4 NPT female stainless steel (optional) Electrical Connections: Teminal strip

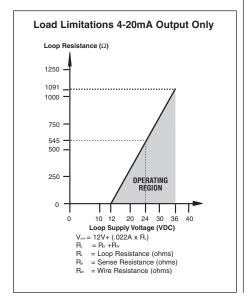
Weight: 14 oz, NEMA 2 Case

MATERIALS:

Case: 300 series stainless steel Media: Clean, dry, non-corrosive gas (consult factory for use on other media) DO NOT USE ON LIQUIDS

NOTES:

- Calibration curve (0.25%) or data (0.50%) supplied with each transmitter
- · Consult factory on other pressure range, temperature compensation or packaging variations

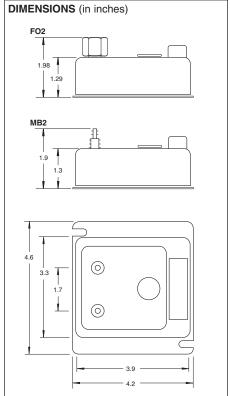


OPTIONS

- (XCL) Custom calibration (XCE) CE compliant 4-20mA only
- (XV9) Calibrated vertically
- (XX1) Fast response time 5 msec.
- (XX2) Slow response time 1 sec.

NOTES:

· Consult factory for additional options including pressure ranges, temperature compensation, packaging variations and signal response time.



How To Order

